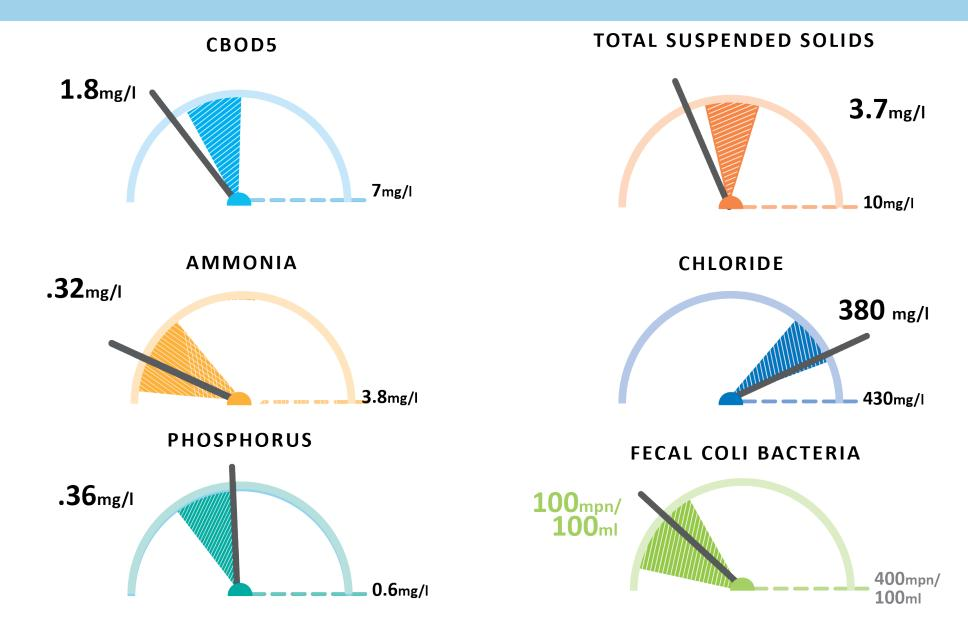
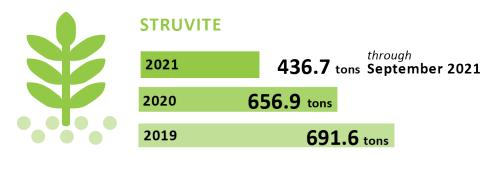
# Operations & Maintenance Report October 28, 2021



# September Plant Performance

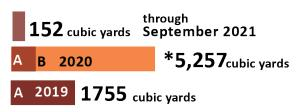


# September Resource Recovery





#### **METROGRO CAKE**



\* A Class A biosolids (743.8 cy)
B Class B biosolids (5256.9cy)



#### **CLEAN WATER**

2021	10.34 billion through gallons September 2021
2020	15.64 billion gallons
2019	17.16 billion gallons



#### **METROGRO**

2021	<b>27.1</b> million gallons	through September 2021
2020	32.0 milli	on gallons

2019 34.1 million gallons



### **BIOGAS**

2021	217.3 million cubic feet September 2021
2020	294.5 million cubic feet
2019	301.0 million cubic feet



## **REUSED EFFLUENT**

2021	153.4 through million gallons September
2020	197.7 million gallons
2019	209.4 million gallons

