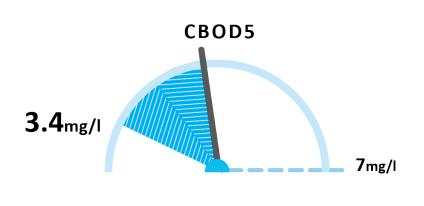
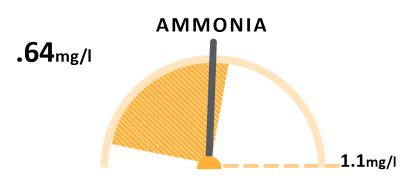

Operations & Maintenance Report June 24, 2021



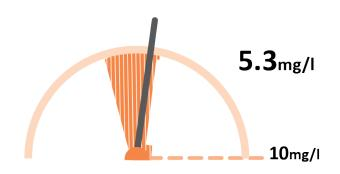
May Plant Performance

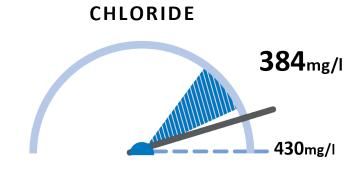


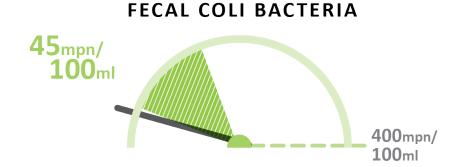




TOTAL SUSPENDED SOLIDS







May Resource Recovery





METROGRO CAKE

0	cub	ic yards	through May 20	021
Α	В	2020		*5,257cubic yards
Α	201	¹⁹ 17	55 cubi	ic vards

A Class A biosolids (743.8 cy)
 B Class B biosolids (5256.9cy)



CLEAN WATER

2021	5.75 billion gallons May 2021
2020	15.64 billion gallons
2019	17.16 billion gallons

through



METROGRO

	202:	1 14.8 million gallons	through May 2021
2020		32.0 million gallons	
2019		34 1 million gallon	c



BIOGAS

2021	through 125.2 million cubic feet May 2021
2020	294.5 million cubic feet
2019	301.0 million cubic feet



REUSED EFFLUENT

	2021 85.1 million gallons through May 2021
2020	197.7 million gallons
2019	209.4 million gallons

