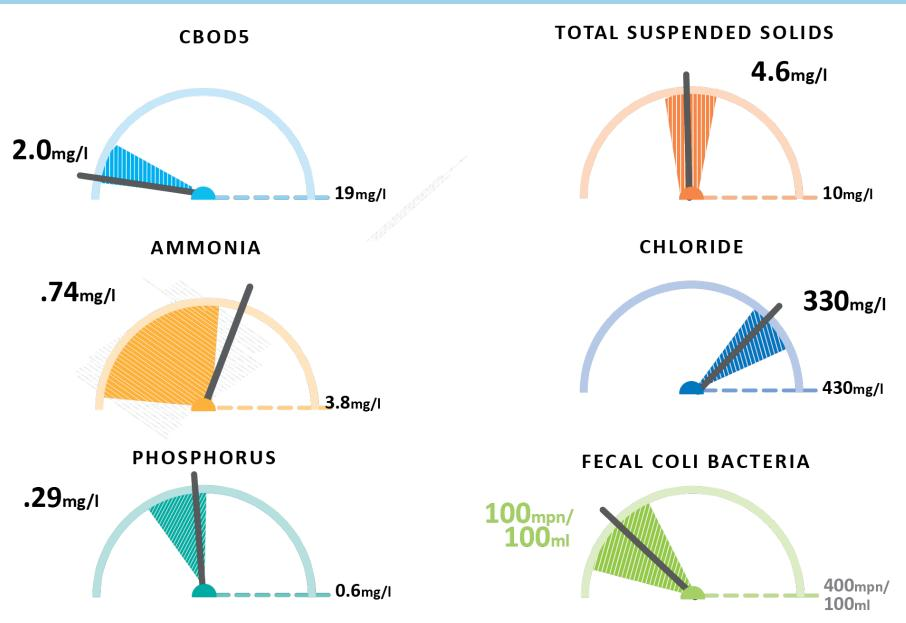
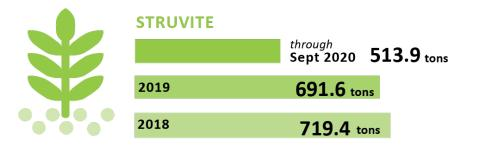
# Operations & Maintenance Report October 29, 2020

Madison Metropolitan Sewerage District

### **September Plant Performance**



## September Resource Recovery






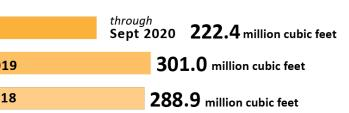
#### through Sept 2020 A B 5,257 cubic yards A January Class A biosolids (743.8 cy) B Feb - April Class B biosolids (5256.9cy) 2019 1,755 cubic yards 2018 2,125 cubic yards

METROMIX

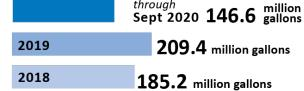












#### Thank you!

Madison Metropolitan Sewerage District